2021 VFX RATE SURVEY RESULTS

KNOW YOUR WORTH.

VFX Asst. Coordinator

2021 PRODUCTION-SIDE VFX RATE POLL RESULTS

	AVER	AGE R	ATE		\$1200/wk OR \$17.14/hr				
			LOW AVERAGE (First Quartile)		HIGH AVERAGE		MAX		
(\$1100/wk OR \$15.71/hr		\$1175/wk OR \$16.79/hr		(Third Quartile) \$1232/wk OR \$17.61/hr		\$1330/wk OR \$19.00/hr		
\$0	\$500	\$1000 WE		\$2000 RATE RI Respons	\$2500 ESPONS	\$3000 SES	\$3500	\$4000	

VFX Production Artist

2021 PRODUCTION-SIDE VFX RATE POLL RESULTS

AVER	AGE RATE	\$3675/wk	or \$52.50/hr		
MIN	LOW AVERAGE (First Quartile)	(Third Quartile)	MAX		
\$2500/wk OR \$35.71/hr	\$2750/wk OR \$39.29/hr	\$4620/wk OR \$66.00/hr	\$6300/wk OR \$90.00/hr		
\$2500 \$3000	\$3500 \$4000	\$4500 \$5000 \$5500	\$6000 \$6500		
		TE RESPONSES			

12 Responses

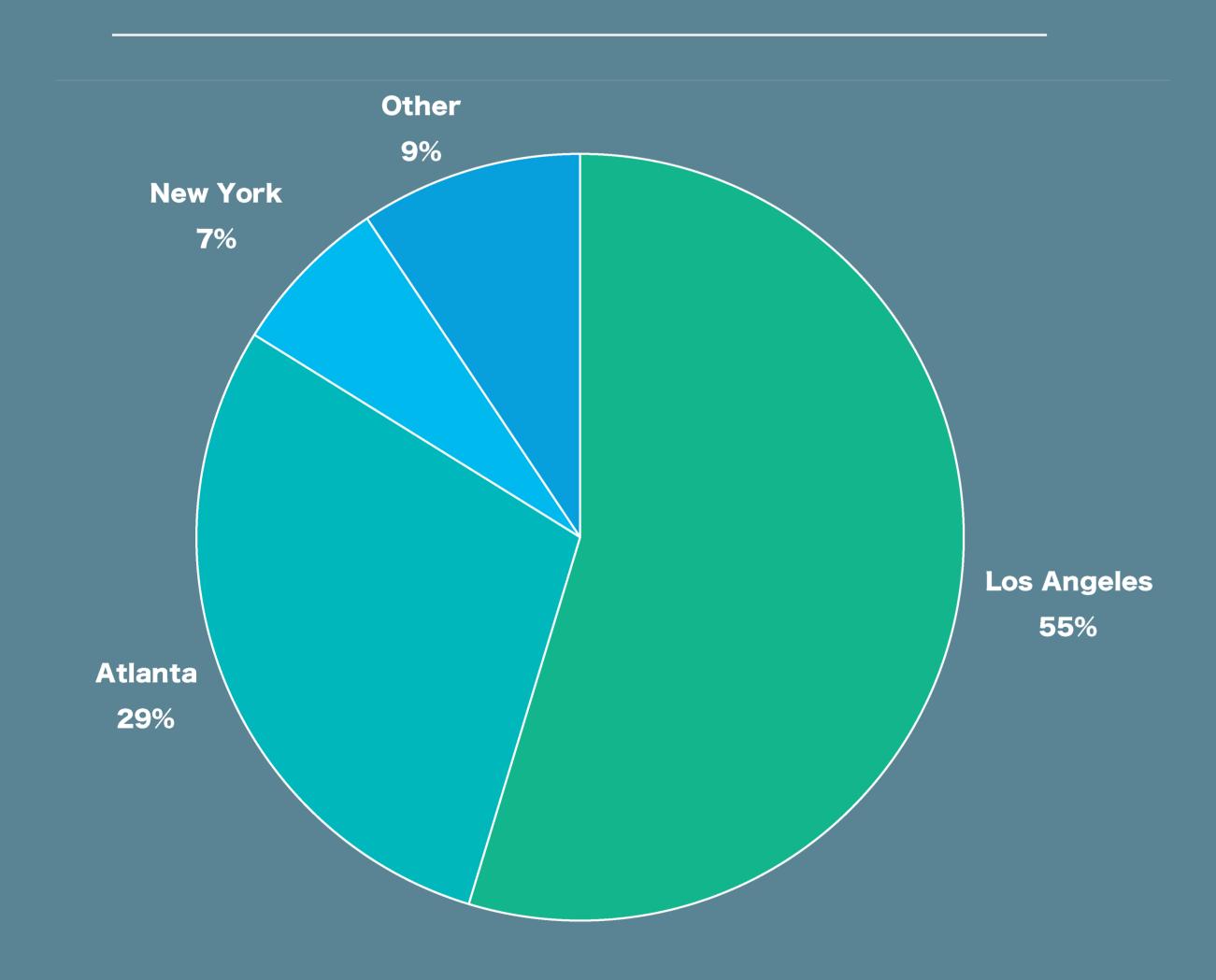
VFX Production Manager/Supervisor

2021 PRODUCTION-SIDE VFX RATE POLL RESULTS

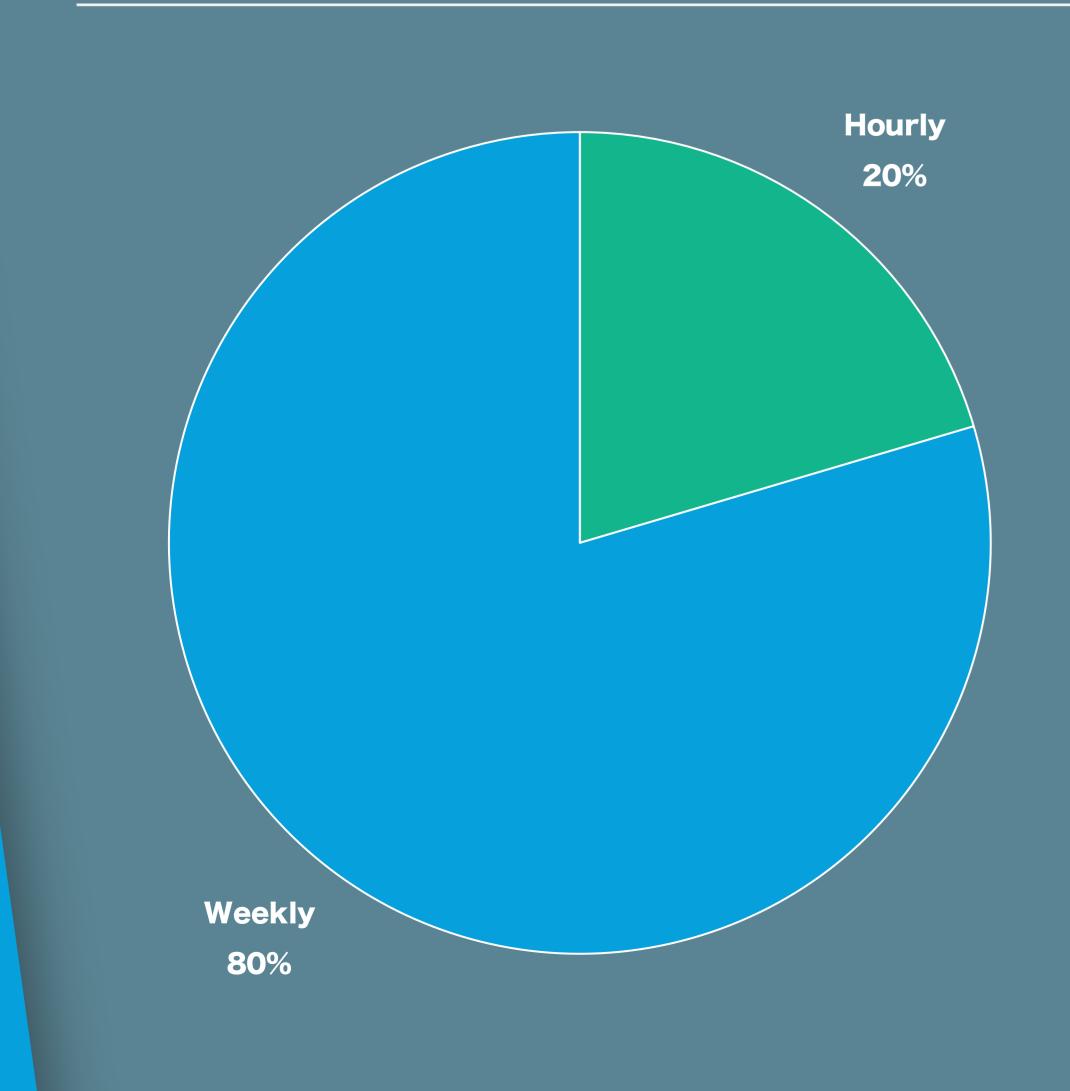
AVERA	GE RATE	\$2800/wk OR \$40.00/			
MIN \$2250/wk OR \$32.14/hr	LOW AVERAGE (First Quartile) \$2537/wk OR \$36.25/hr	HIGH AVERAGE (Third Quartile) \$3000/wk OR \$42.86/hr	MAX \$3600/wk OR \$51.43/hr		
\$0 \$500 \$	1000 \$1500 \$200	0 \$2500 \$3000	\$3500 \$4000		
	WEEKLY RATE	RESPONSES			

WHERE DO MOST-USA BASED, PRODUCTION-SIDE VFX WORKERS LIVE?

15 Responses



HOW MANY PRODUCTION-SIDE VFX WORKERS ARE PAID HOURLY VS WEEKLY?



VFX Witness Camera Operator

2021 PRODUCTION-SIDE VFX RATE POLL RESULTS

AV	'ERAGE I	RATE		\$1000/wk OR \$14.29/hr				
MIN LOW AVERAGE (First Quartile)				HIGI AVERA (Third Qua	AGE	MAX		
\$900/w	\$910/wk		\$1100/	1100/wk		\$1600/wk		
OR		OR		OR		OR		
\$12.86/h		\$13.00/hr		\$15.71/hr		\$22.86/hr		
\$0 \$50	\$1000	\$1500	\$2000	\$2500	\$3000	\$3500	\$4000	
	W	EEKLY F			SES			
		1.	l Respons	365				

VFX Photographer

2021 PRODUCTION-SIDE VFX RATE POLL RESULTS

AVERAGE RATE					\$3307/wk OR \$47.25/hr			
	MIN 300/wk	A	LOW AVERAGE (First Quartile) \$2613/wk		HIGH AVERAGE (Third Quartile) \$4590/wk		MAX \$5000/wk	
\$3	OR \$32.86/hr		OR \$37.34/hr		OR \$65.57/hr		OR \$71.43/hr	
			••		••			
\$1000	\$1500	\$2000	\$2500	\$3000	\$3500	\$4000	\$4500	\$5000
		Wi		RATE R Respons	ESPONS ses	SES		

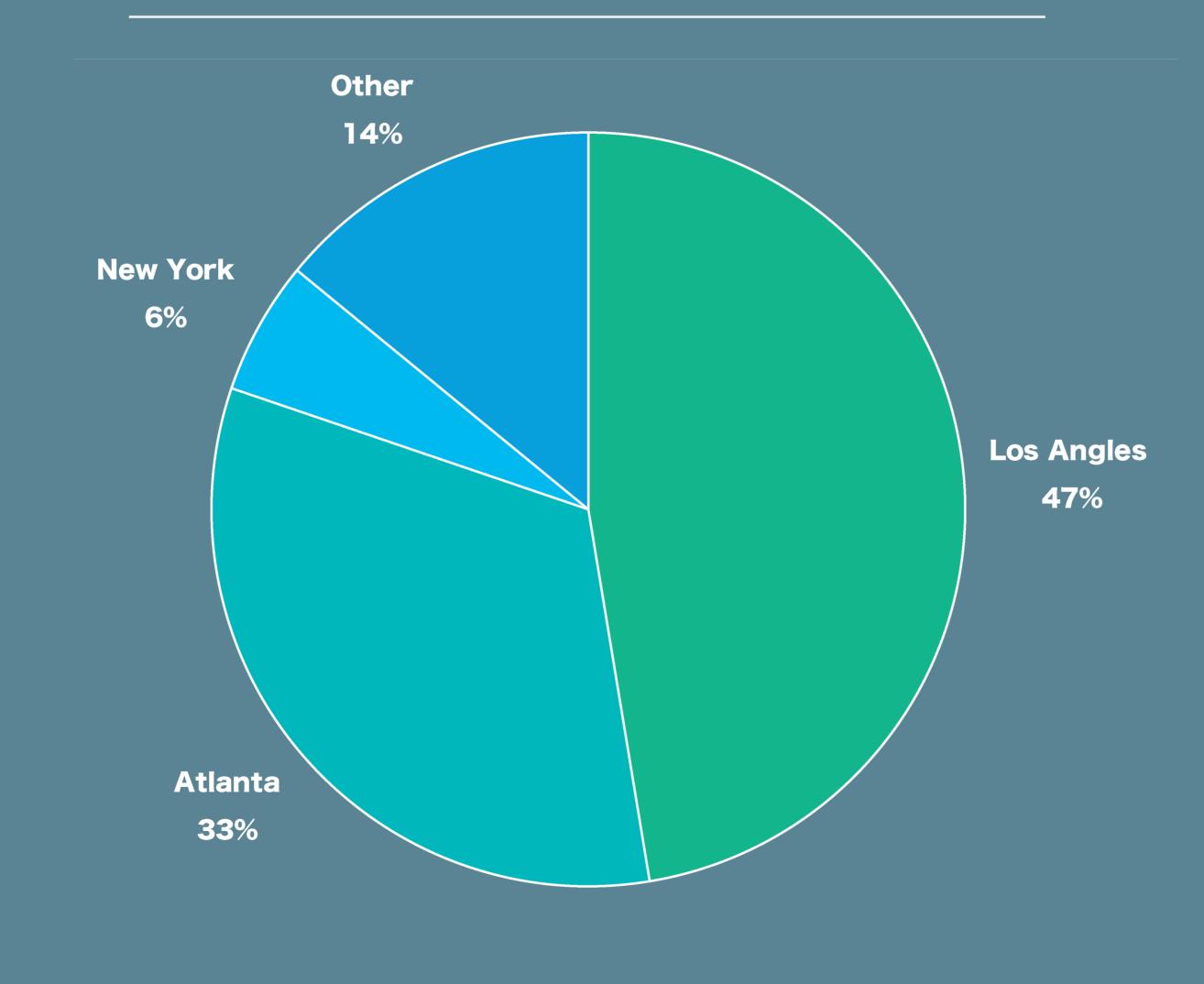
VFX Data Wrangler

2021 PRODUCTION-SIDE VFX RATE POLL RESULTS

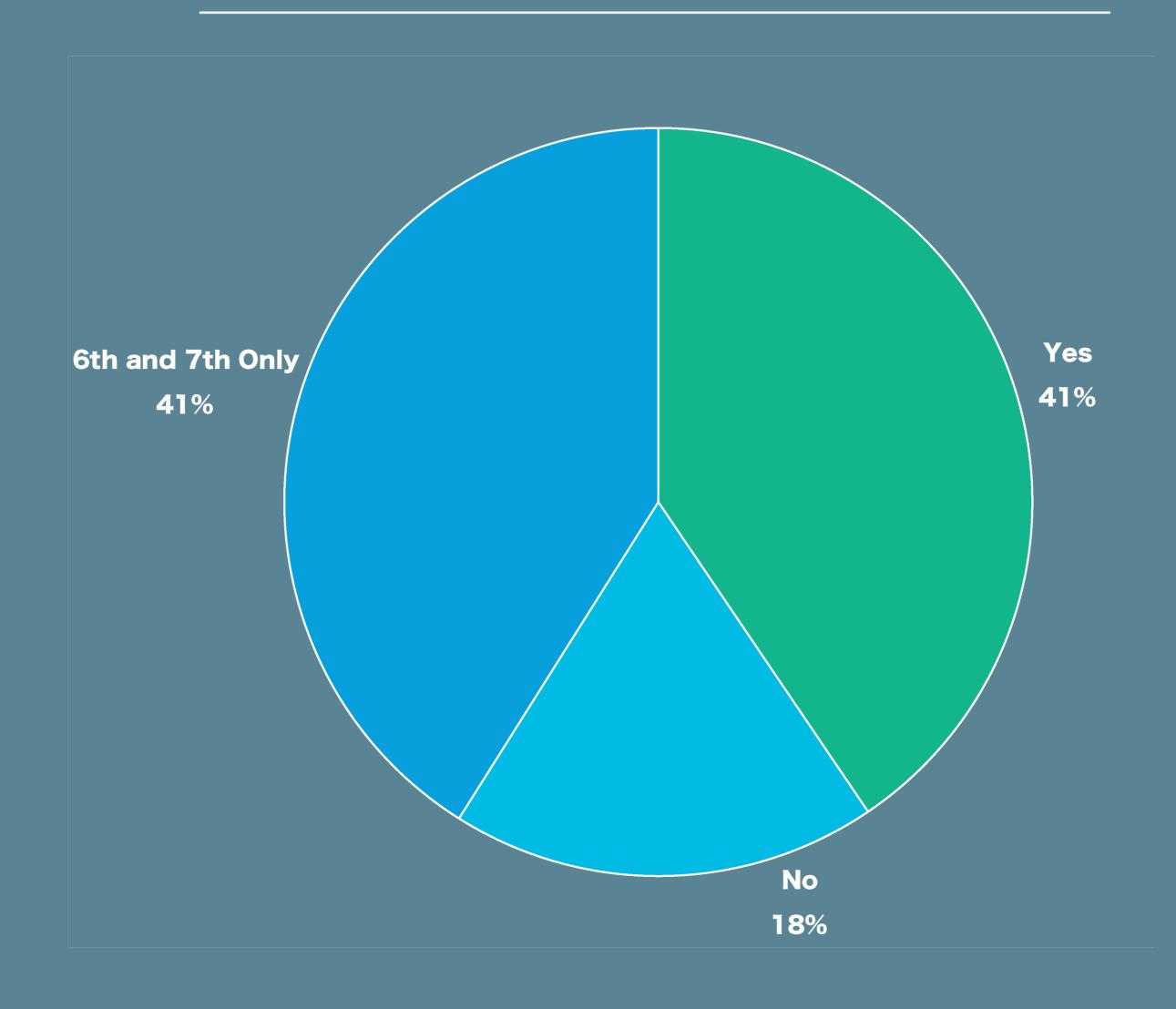
AV	ERAGE F	RATE		\$2017/wk or \$28.82/h			
MIN \$1100/w OR \$15.71/h	/k	LOW AVERAGE (First Quartile) \$1712/wk OR \$24.46/hr		HIGH AVERAGE (Third Quartile) \$2325/wk OR \$33.21/hr		MAX \$3500/wk OR \$50.00/hr	
\$0 \$50		\$1500 EEKLY F	\$2000 ATE R E	\$2500 SDANS	\$3000 SEC	\$3500	\$4000 ted

WHERE DO MOST USA-BASED, PRODUCTION-SIDE VFX WORKERS WORK?

30 Responses

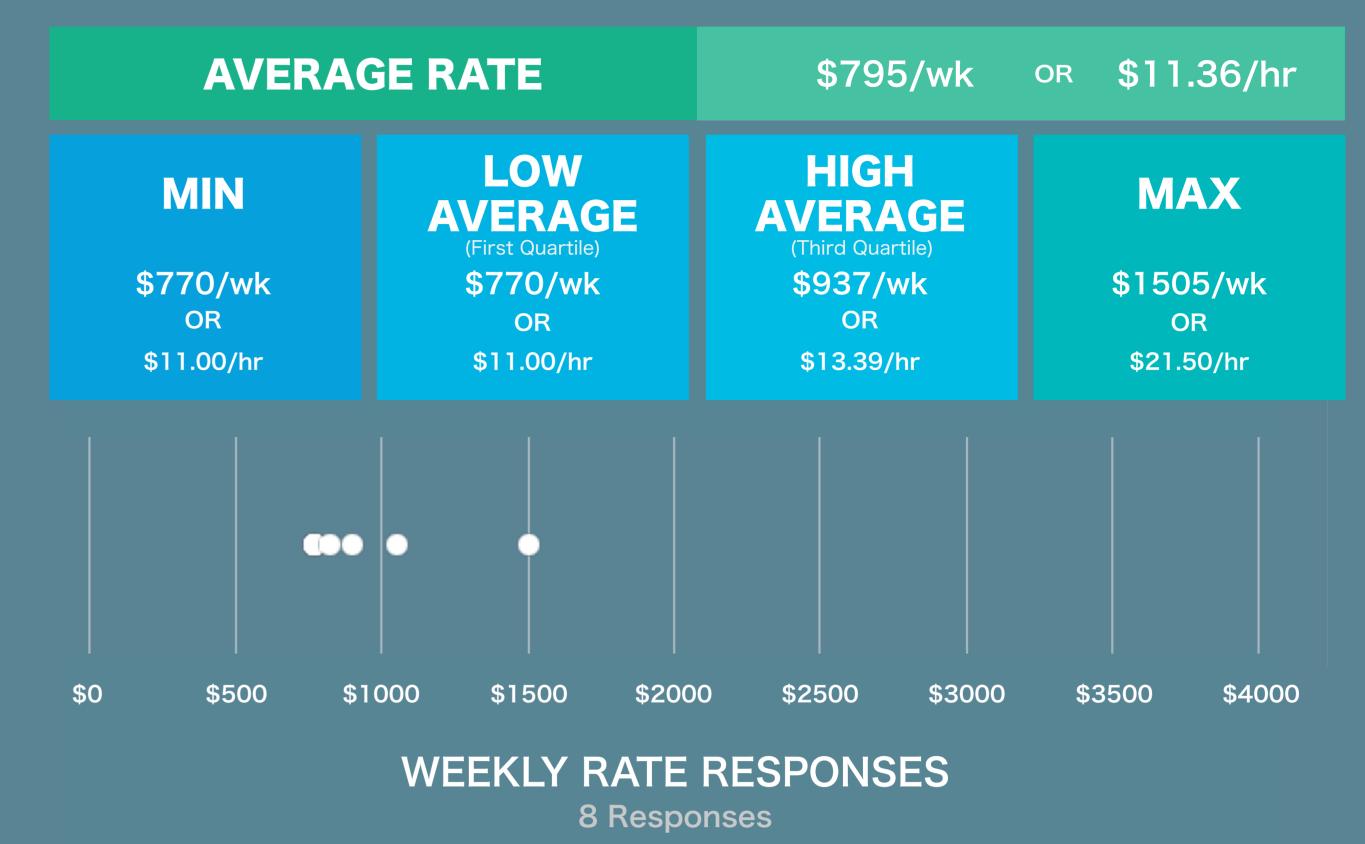


ARE PRODUCTION-SIDE VFX WORKERS PAID HOURLY OVERTIME?



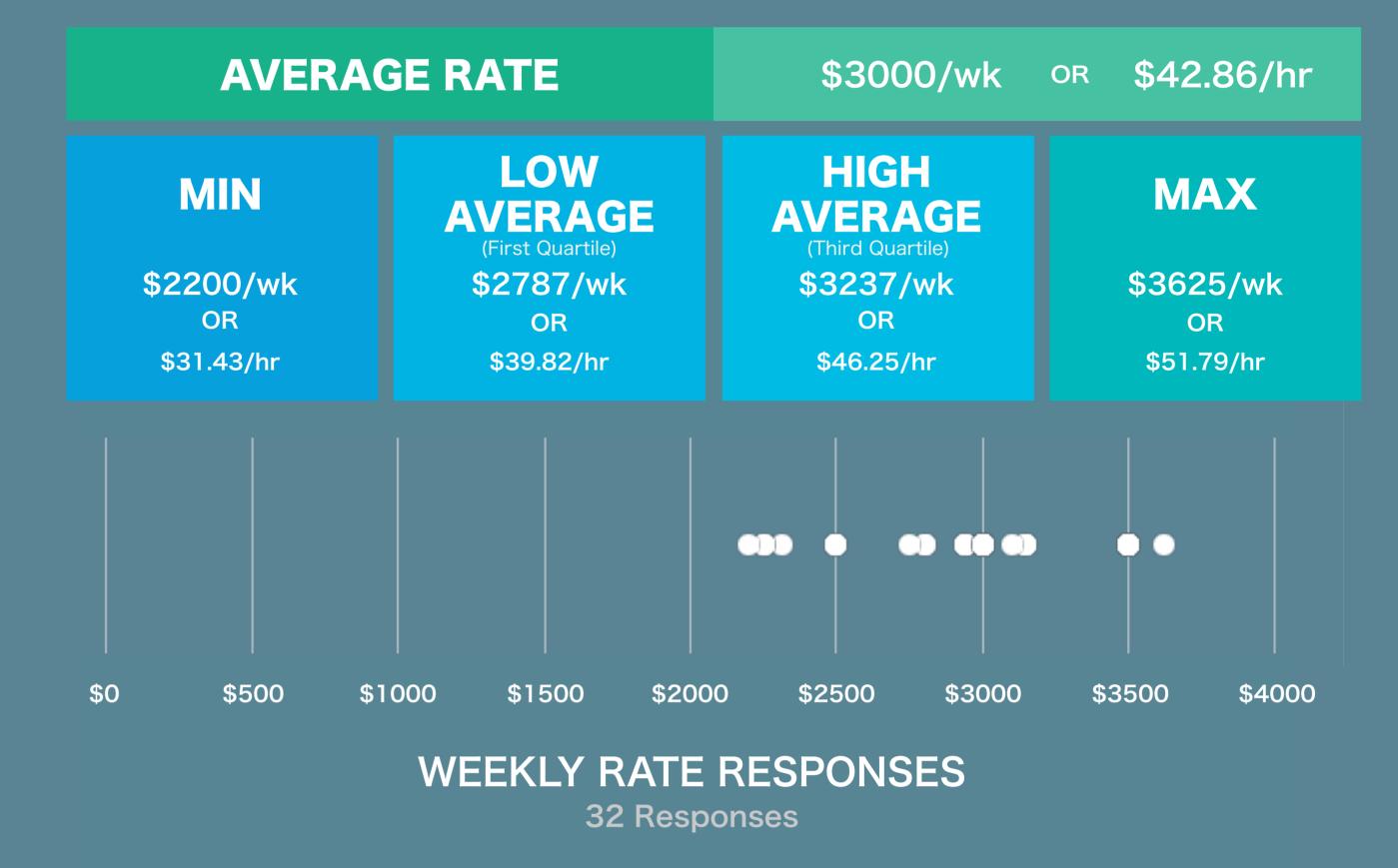
VFX Utility (Assistant)

2021 PRODUCTION-SIDE VFX RATE POLL RESULTS



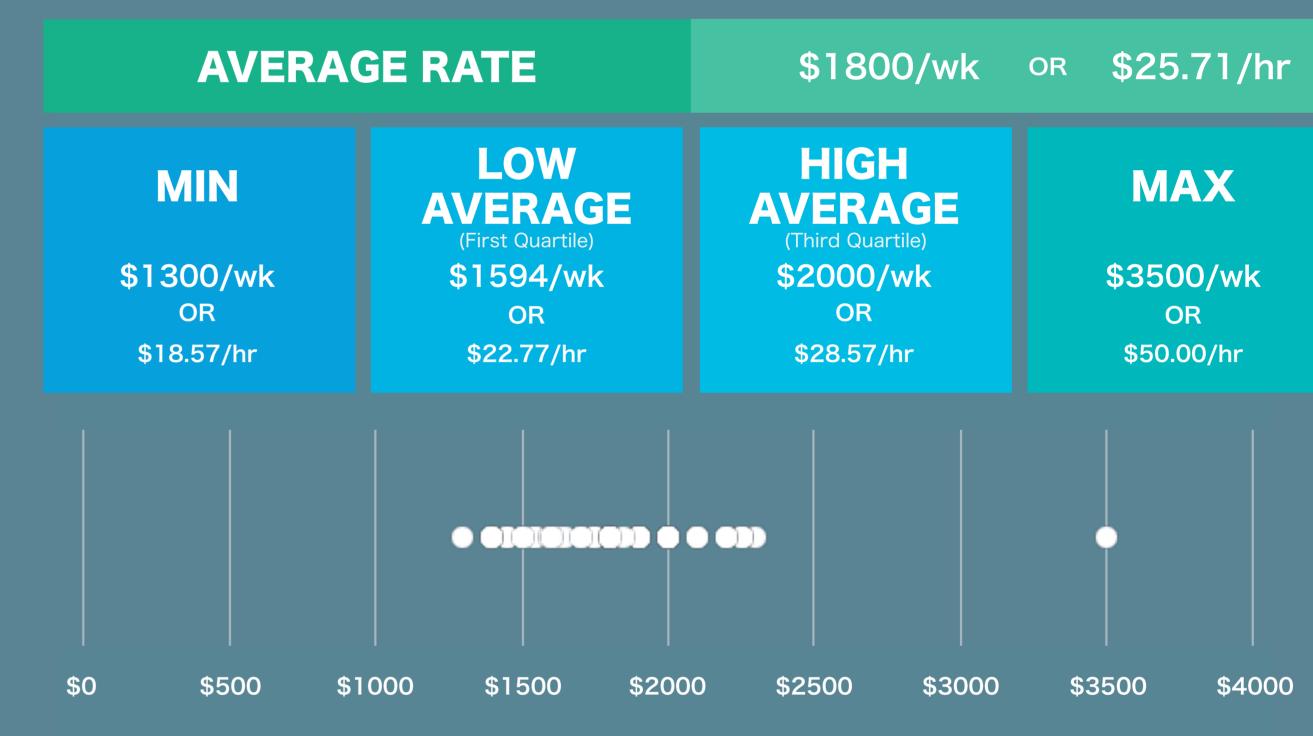
VFX Lead Data Wrangler

2021 PRODUCTION-SIDE VFX RATE POLL RESULTS



VFX Coordinator

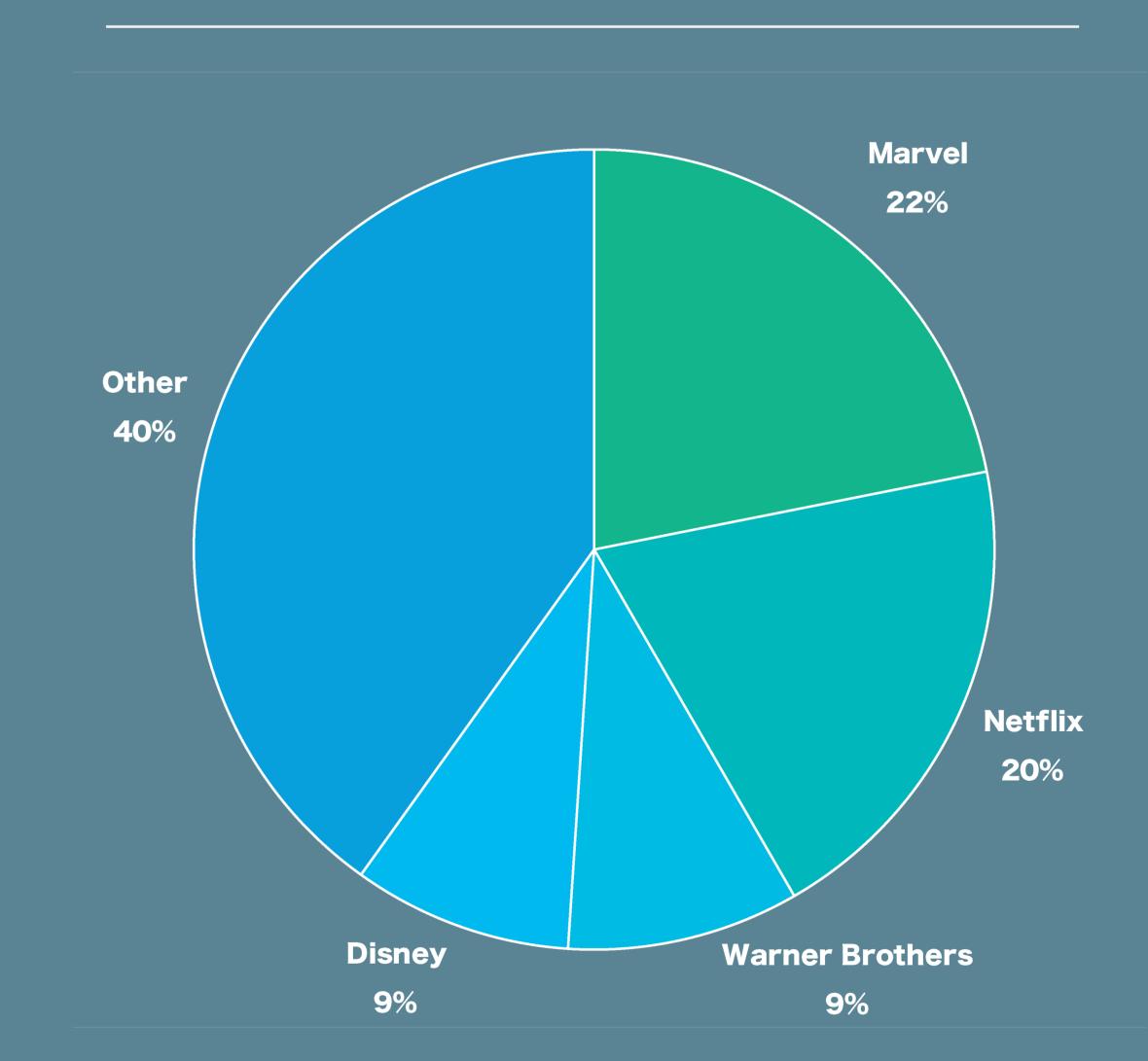
2021 PRODUCTION-SIDE VFX RATE POLL RESULTS



WHAT STUDIO HIRES THE MOST PRODUCTION-SIDE VFX WORKERS?

WEEKLY RATE RESPONSES

42 Responses



HOW LONG DO MOST PRODUCTION-SIDE VFX WORKERS STAY AT THEIR CURRENT TITLE?

